GREENBRAE ELEMENTARY SCHOOL

2023-2024 SCHOOL PERFORMANCE PLAN

Student Success Goal

Students on average in grades 3rd through 5th will grow 3% more proficient on Smarter Balance Assessment (SBAC) as compared to 22/23 SBAC Math results. Students on average in grades 3rd through 5th will grow 3% more proficient on SBAC as compared to 22/23 SBAC English Language Arts (ELA) results.

To support students to achieve this goal, we will:

- 1. Support from colleagues and Learning Facilitator (LF) to assure meaningful Tier 1 instruction.
- 2. Formative Assessments to identify intervention groups in Math & ELA
- 3. Students selected for 21st Century Team Up program using the school's Multi-tiered System of Support (MTSS) process.
- 4. Target skills are identified to achieve mastery of standards.

Student, Staff, and Family Partnerships Goal

Student climate data will increase in the overall area of Social Emotional Learning (SEL) skills by 10% in 23/24.

To support students and families to achieve this goal, we will:

- 1. Staff commitments
- 2. Staff training and support.
- 3. Check-in and sharing amongst all staff.
- 4. Counselor and Safe Schools Professional supporting entire community

Resources for Parents and Families

Quick Tips for Parents and Families

Get involved! Contact Josh Reddig for information about volunteering with our school.

Stay connected! Let the front office know if your phone number, email, or home address has changed.

Know your child's teachers! We are here to support your child's learning journey.

Infinite Campus Parent Portal See your child's grades, assignments, attendance information and important updates

Resource Links

www.washoeschools.net/ICparent

Family Resource Centers

Basic needs assistance, resource referrals, and help with accessing services like SNAP www.washoeschools.net/FRC

Care Solace

Free and confidential help to access mental health care providers in your community

www.washoeschools.net/Care

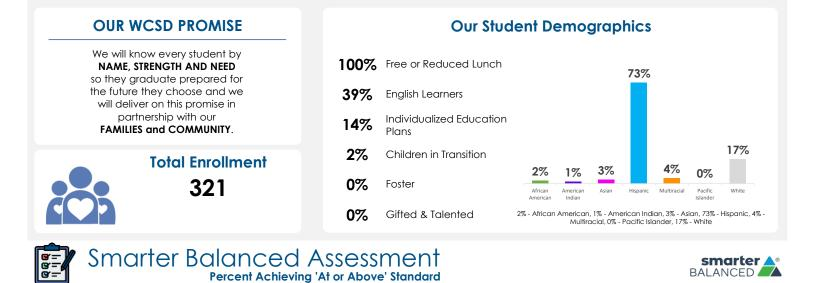


Greenbrae Elementary





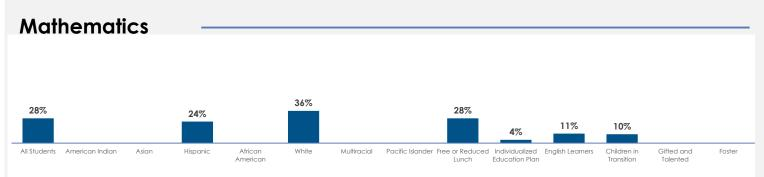
smarter BALANCED



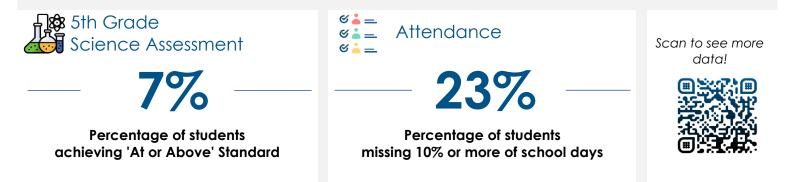
English / Language Arts



English / Language Arts: Percentage achieving "At or Above" standard (2022-2023): 31% - All Students, * - American Indian, * - Asian, 25% - Hispanic, * - African American, 42% - White, * - Multiracial, * - Pacific Islander, 31% - Free or Reduced Lunch, 4% - Individualized Education Plan, 12% - English Learners, 20% - Children in Transition, * - Gifted and Talented, * - Foster



Mathematics: Percentage achieving "At or Above" standard (2022-2023): 28% - All Students, * - American Indian, * - Asian, 24% - Hispanic, * - African American, 36% - White, * - Multiracial, * - Pacific Islander, 28% - Free or Reduced Lunch, 4% - Individualized Education Plan, 11% - English Learners, 10% - Children in Transition, * - Gifted and Talented, * - Foster



* Data are intentionally left blank when the student population that makes up the data point are less than 10 (N < 10).